













Extreme Heat

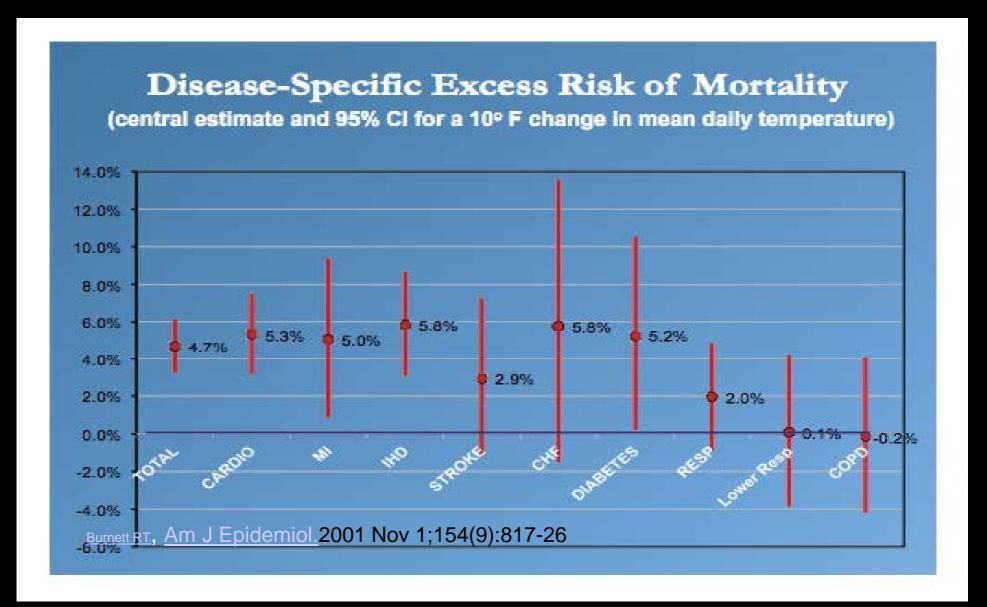
1995 Chicago 2011







Extreme Heat Mortality

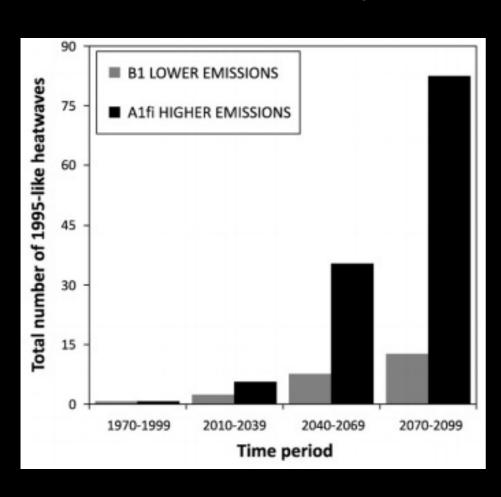


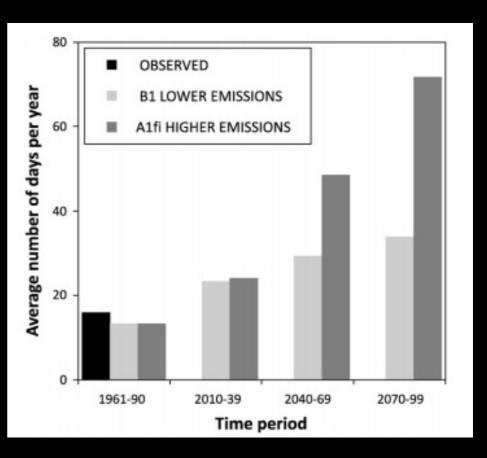


CHICAGO Forecast

Heat Waves per 30 year period

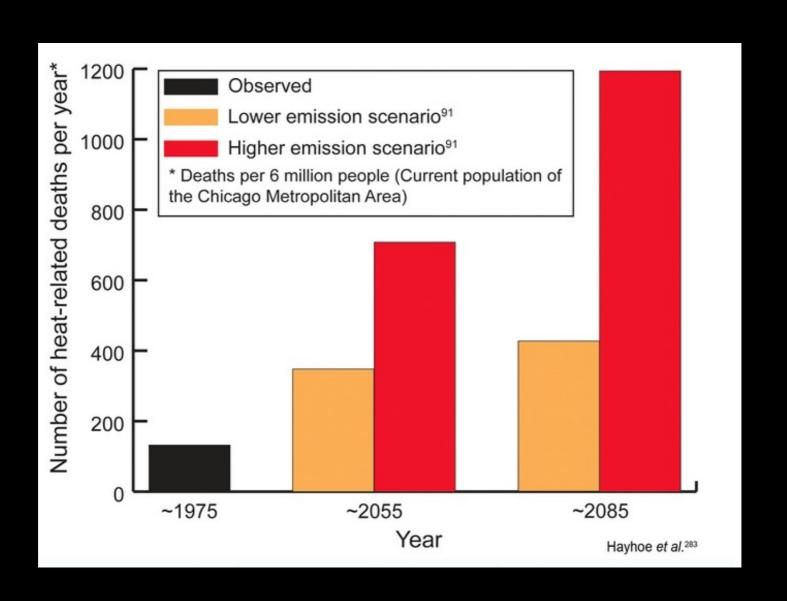
Extreme Heat Days





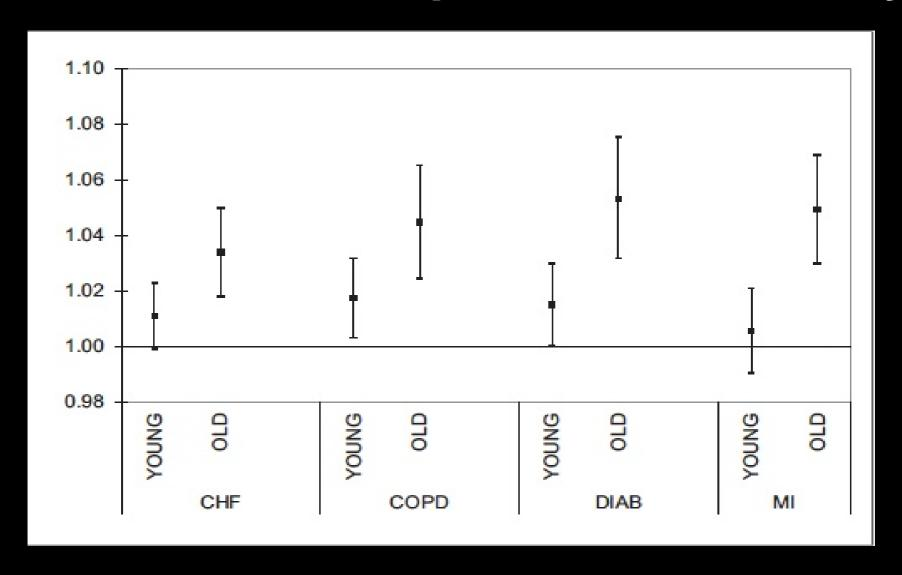


Chicago Future Heat Mortality





HR for Death per 1 degree C increase in Summer Temperature Variability





Mitigating effect of green space Exacerbating effect of % nonwhite

	P value for modifier	HR at the 25th percentile			HR at the 75th percentile		
Cohort		25%	HR	95% CI	75%	HR	95% CI
Proportion green space modifier							
CHF	0.01	8.0	1.04	1.02-1.05	0.9	1.01	0.99-1.03
COPD	0.02		1.04	1.03-1.06		1.02	1.00-1.04
Diabetes	0.03		1.05	1.03-1.07		1.02	1.00-1.05
MI	0.03		1.05	1.03-1.06		1.02	1.00-1.04
Proportion nonwhite modifier							
CHF	0.00	0.16	1.01	0.99-1.03	0.33	1.04	1.03-1.06
COPD	0.00		1.02	0.99-1.04		1.05	1.03-1.07
Diabetes	0.00		1.02	1.00-1.04		1.06	1.04-1.08
MI	0.01		1.02	1.00-1.04		1.05	1.03-1.07

OZONE

LA

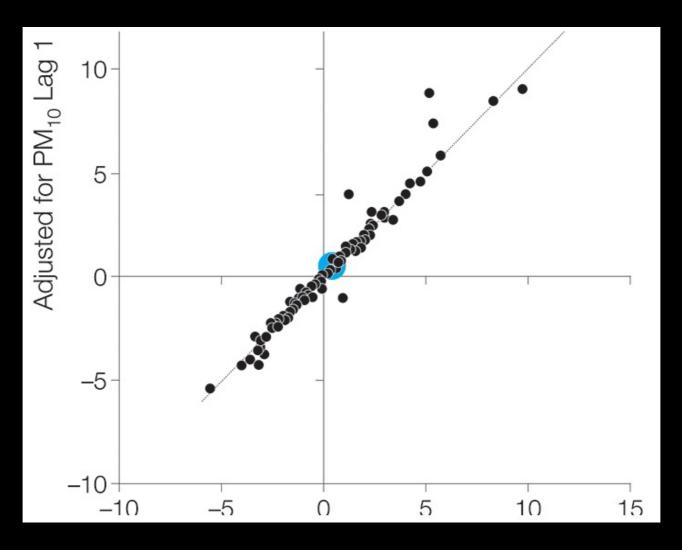
Columbus, OH





\bigcirc

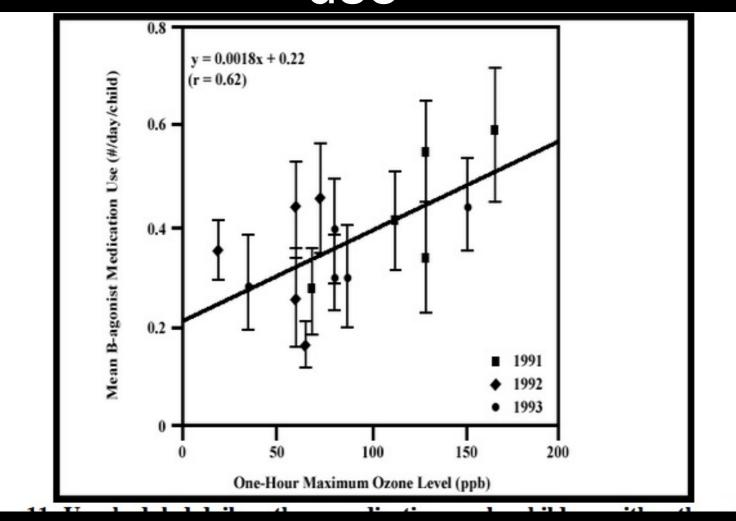
Mortality and Ground Level Ozone



Burnett RT, Am J Epidemiol. Nov 1;154(9):817-26

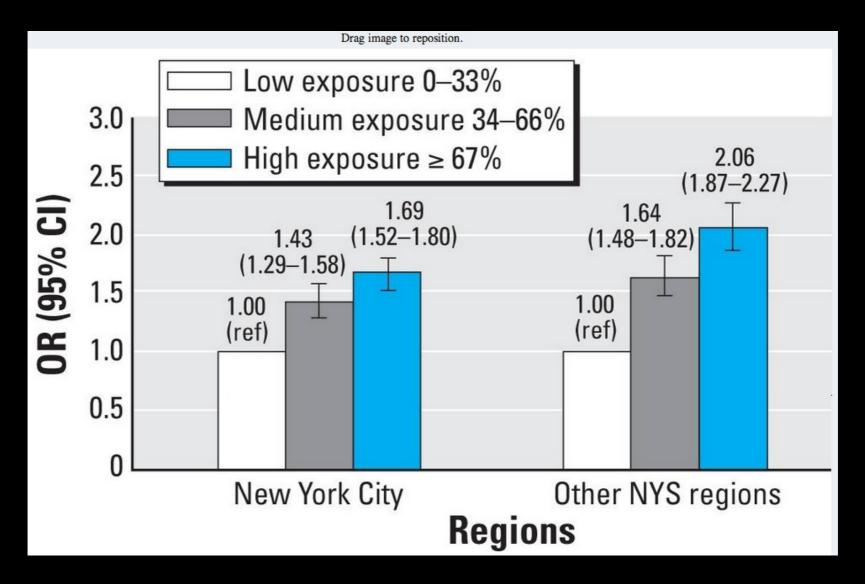


Ozone level and beta agonist use



\bigcirc

Chronic Ozone Exposure and Pediatric Asthma Admission



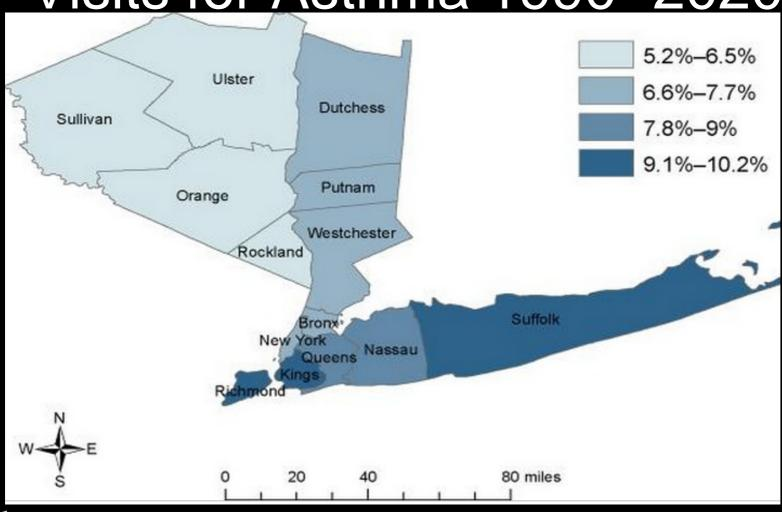
Ozone + Sports = Asthma



RMcConnell Lancet.304):386-91.

\bigcirc

Ozone Effect on Pediatric ED Visits for Asthma 1990- 2020

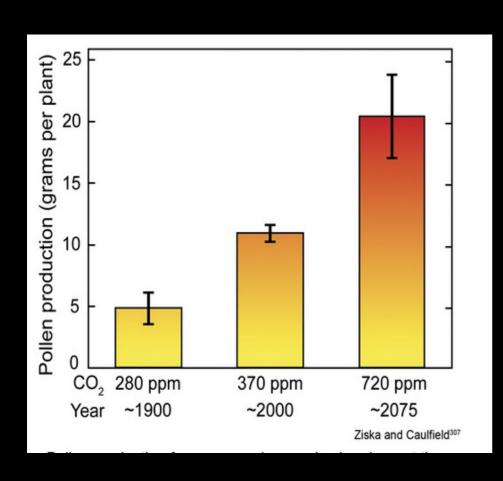


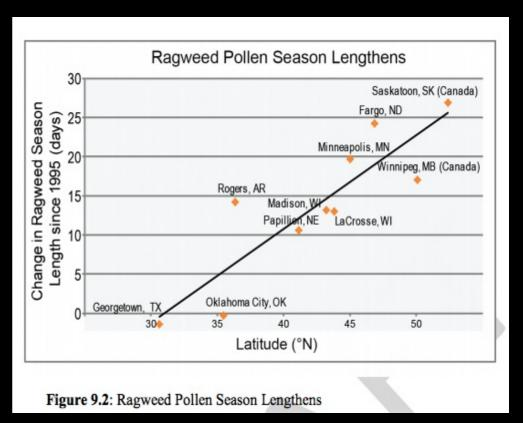


Pollen

More

Longer







Mold and Asthma

Cedar Rapids, IA

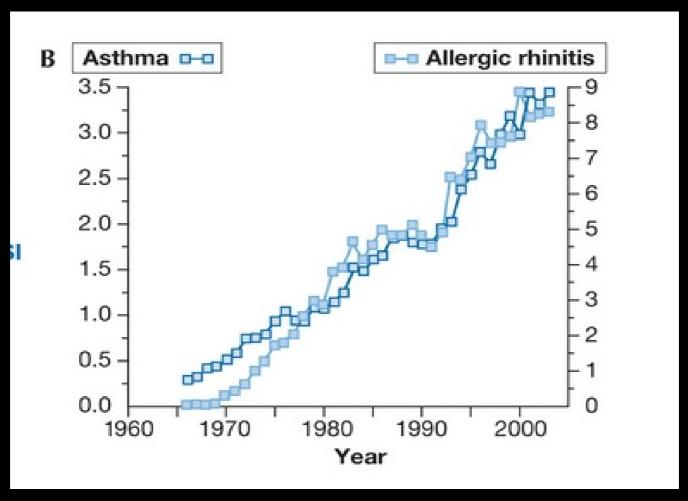






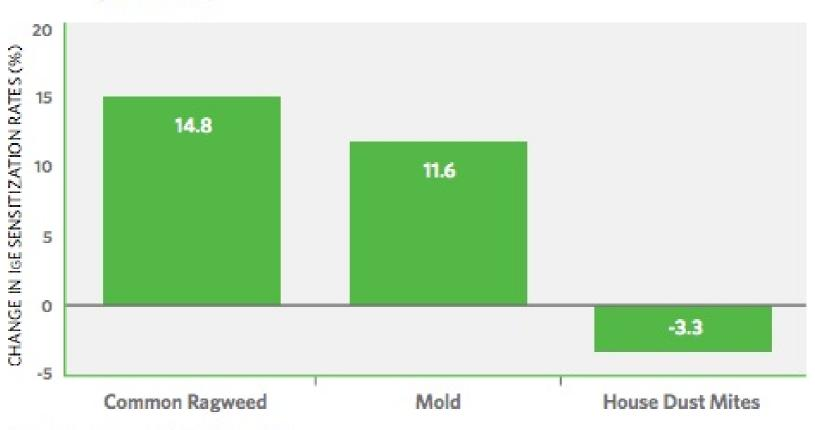


Rising Incidence Allergies and Asthma



Quest 2011 14 million IgE tests

FIGURE 2. PERCENT CHANGE IN IGE SENSITIZATION RATES IN ENVIRONMENTAL ALLERGENS
OVER 4 YEARS



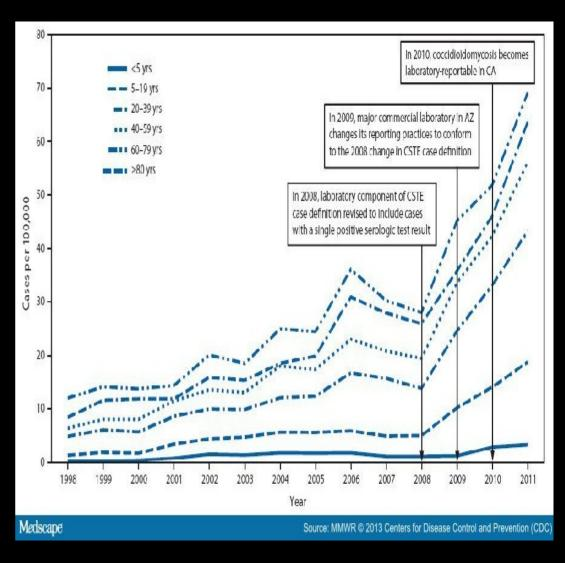
Source: Quest Diagnostics Health Trends™



Valley Fever Coccidiodomycosis







MMWR March 29, 2013 / 62(12);217-221

9

CONCERN: Erionite and Mesothelioma

Cappadocia, Turkey





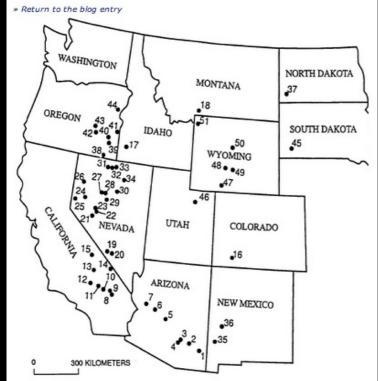


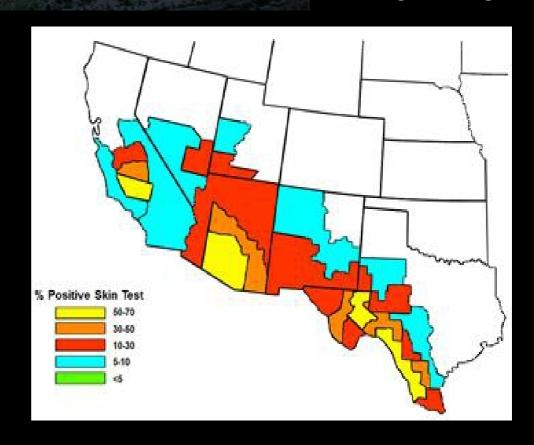


ERIONITE LOCATIONS

VALLEY FEVER ENDEMIC AREAS

November 22nd, 2011 8:49 am ET - Administrator From Sheppard R. <u>Occurrences of erionite in sedimentary rocks of the western United States</u> ₱. Denver, CO: US Department of the Interior, US Geological Survey; 1996. Open File Report 96–018.

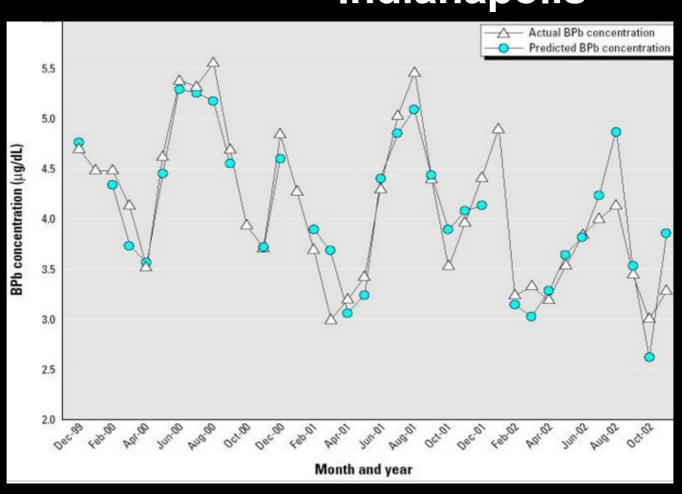






BLOOD LEAD INCREASES IN WARM DRY WEATHER

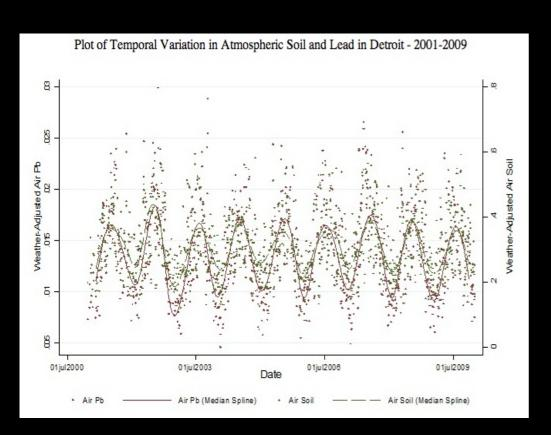
Indianapolis

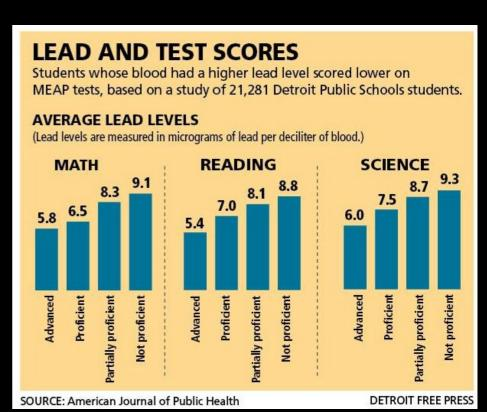


Laidlaw. Environ Health Perspect. 2005 June; 113(6): 793-800.

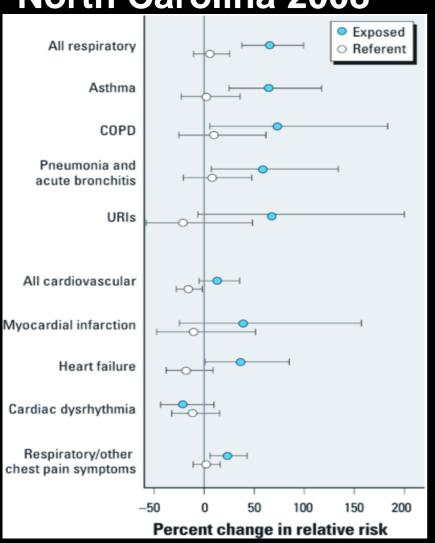


Detroit, MI





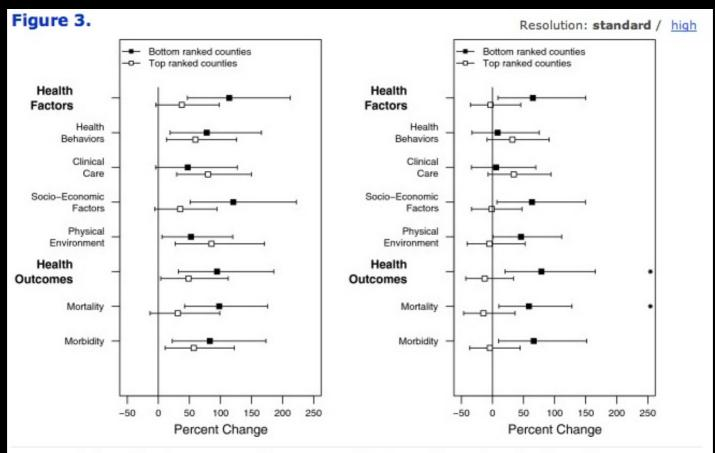
Cardiopulmonary ER Visits Colorado Springs 2013 North Carolina 2008







Wildfire Related Asthma ER Visits/Outcomes and County Characteristics

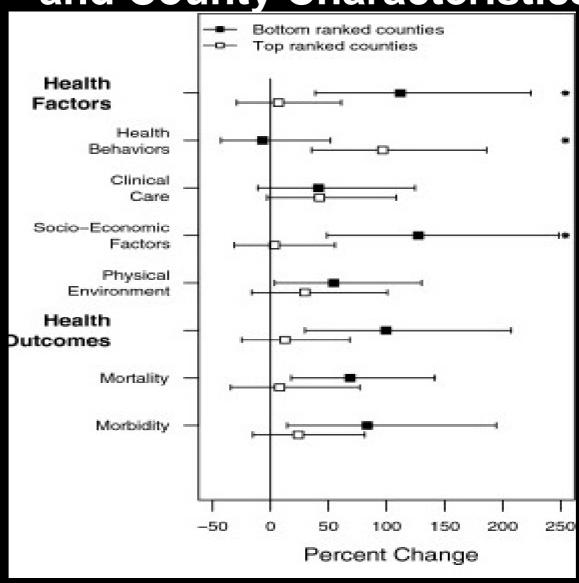


Excess relative risk of emergency department visits for Asthma a) on the day of the exposure (at lag 0) and b) on the day following the exposure (lag 1). Stars denote statistically significant difference in risk between two groups of counties. Estimates are reported per 100 μ g/m³ of PM_{2.5.}

Rappold et al. Environmental Health 2012 11:71 doi:10.1186/1476-069X-11-71



Wildfire Related CHF ER Visits/Outcomes and County Characteristics



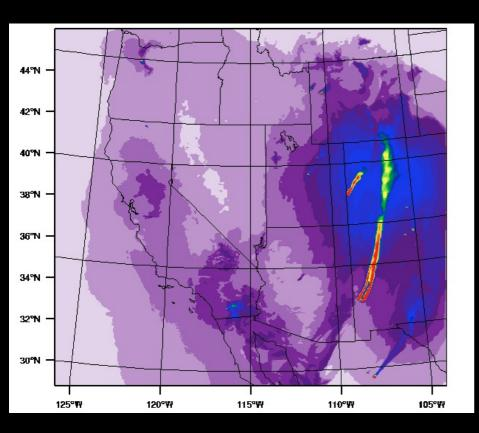


PM 2.5 Dissemination

Fire in NM

Smoke in Denver, CO

Memorial Day 2012





Fox Lake, IL 2013



Pekin, IL Morehouse, MO April 2013

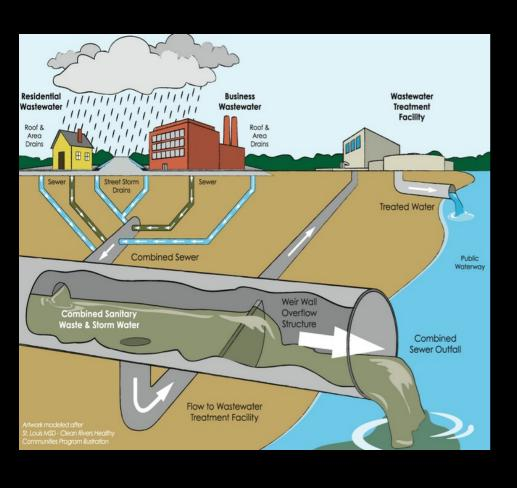






Combined Sewer Overflow

Pittsburgh, PA Allegheny River







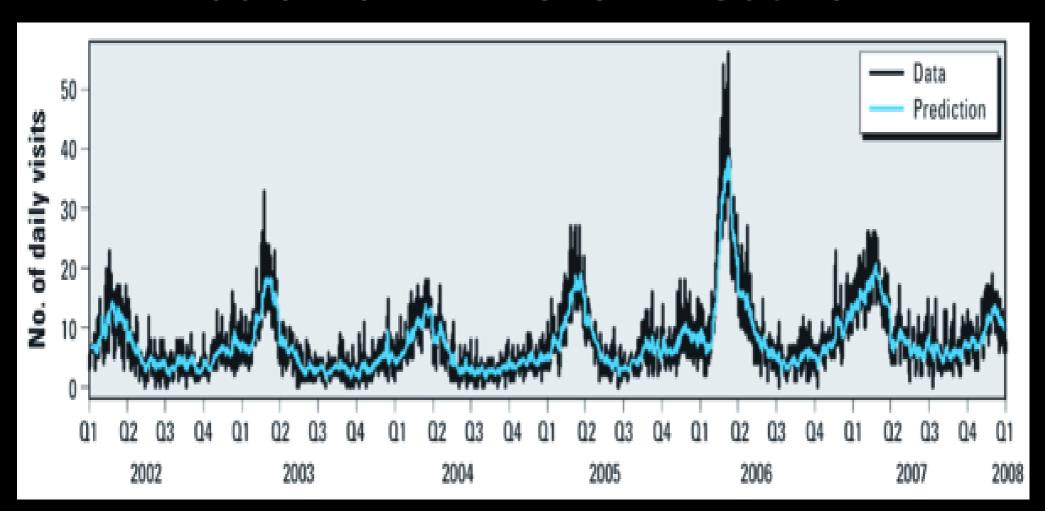
Sewage in the Streets Duluth, MN 2012





\bigcirc

Gastroenteritis and Rainfall Pediatric ED Visits Wisconsin

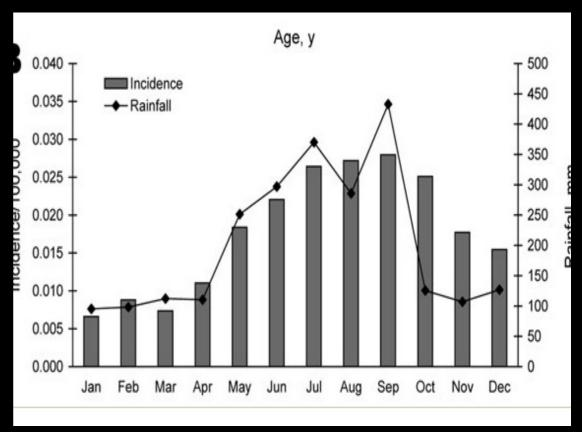




EMERGING: Leptospirosis

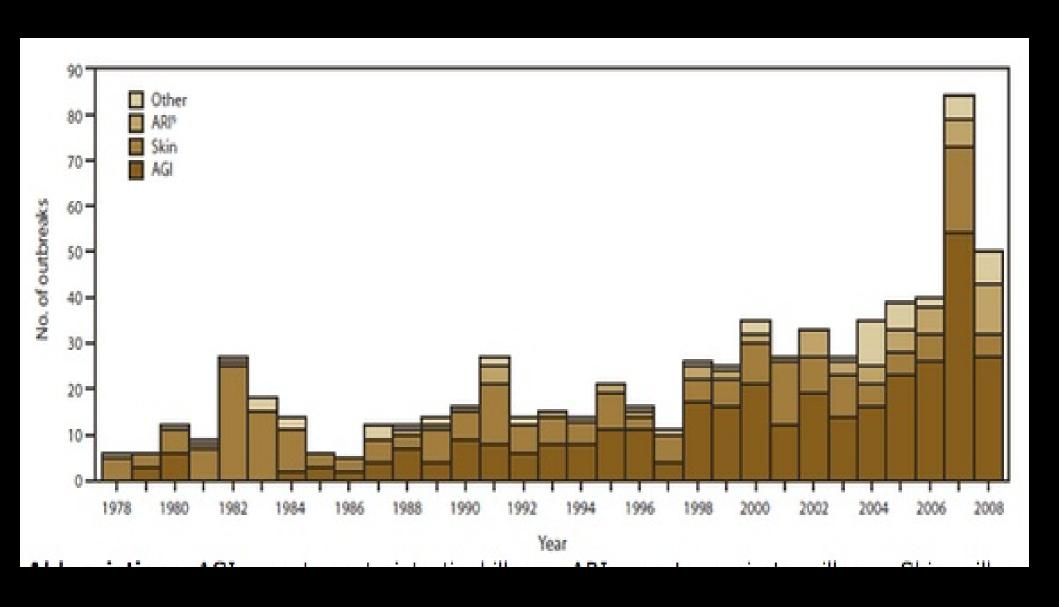




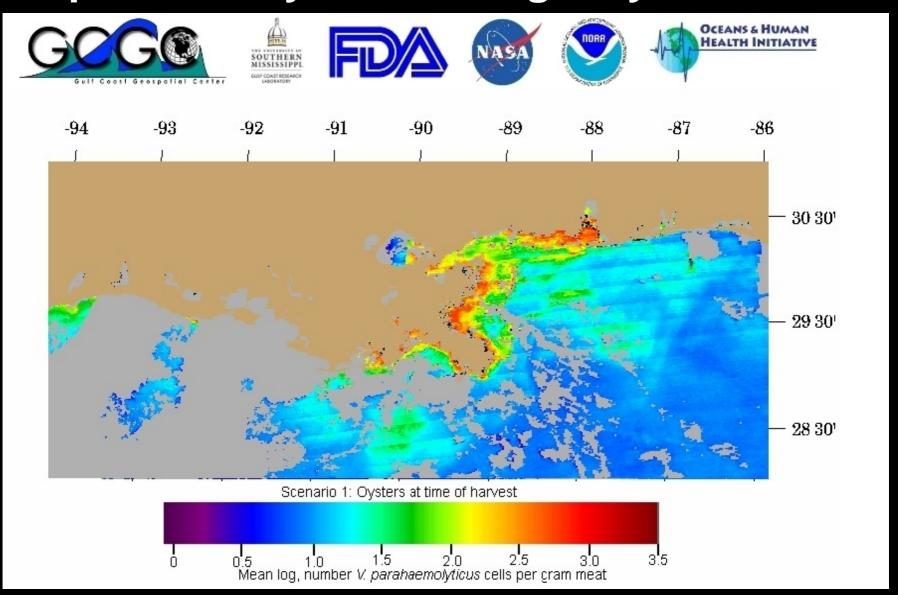




Recreational Water Borne Infectious Disease Outbreaks 1978-2008



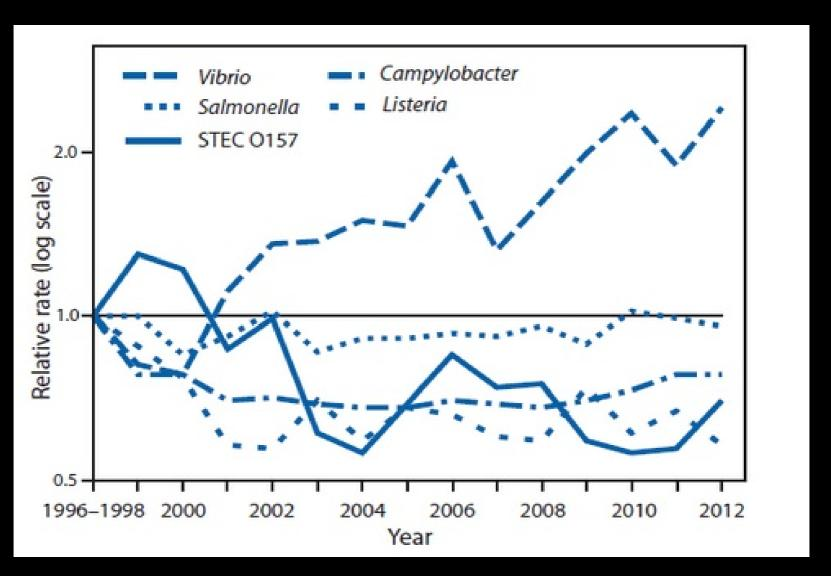
Chesapeake Bay Sea Surface Temperatures V. parahemolyticus cells/gm oyster meat





VIBRIO INCIDENCE

MMWR 2012



\bigcirc

SHELLFISH POISONING San Mateo, CA

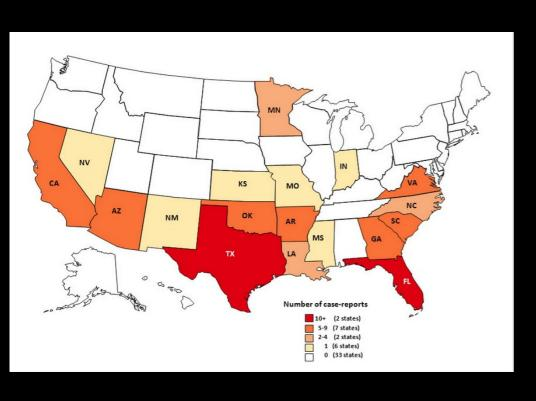




AMOEBIC MENINGOENCEPHALITIS

CASES as of 2012

Lilly Lake, MN 2012







BLUE GREEN ALGAE TOXINS

Lake Erie



Table 1. Cyanotoxins on the Contaminant Candidate List (CCL)

Cyanotoxin	Number of known variants or analogues	Primary organ affected	Health Effects ¹	Most common Cyanobacteria producing toxin ²
Microcystin-LR	80~90	Liver	Abdominal pain Vomiting and diarrhea Liver inflammation and hemorrhage Acute pneumonia Acute dermatitis Kidney damage Potential tumor growth promotion	Microcystis Anabaena Planktothrix Anabaenopsis Aphanizomenon
Cylindrospermopsin	3	Liver		Cylindrospermopsis Aphanizomenon Anabaena Lyngbya Rhaphidiopsis Umezakia
Anatoxin-a group ³	2-6	Nervous System	Tingling, burning, numbness, drowsiness, incoherent speech, salivation, respiratory paralysis leading to death	Anabaena Planktothrix Aphanizomenon Cylindrospermopsis Oscillatoria

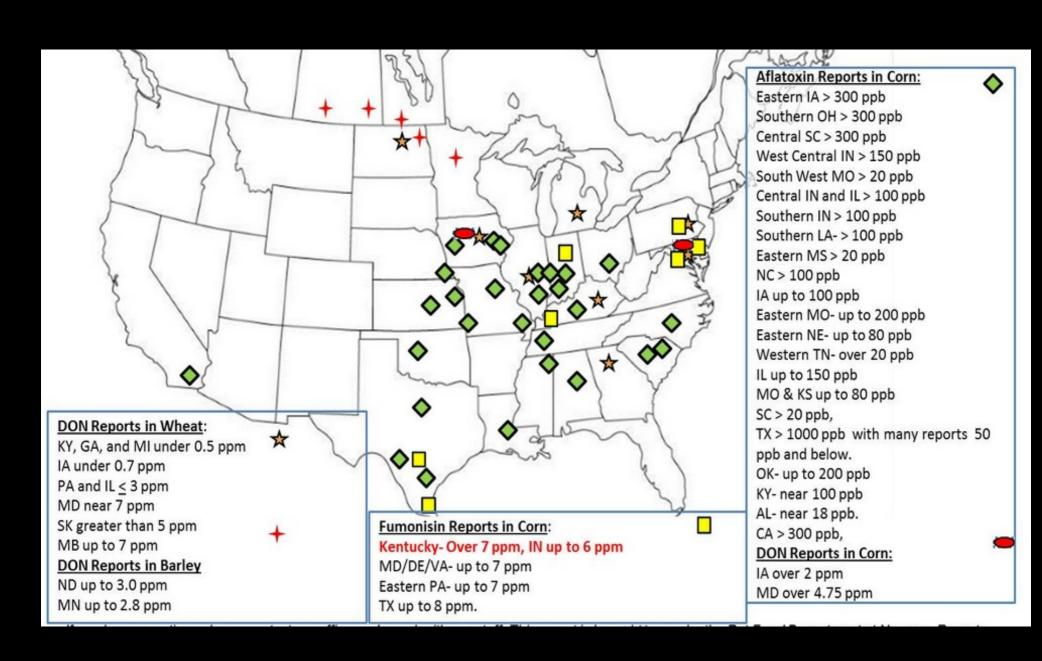
Source: Harmful Algal Research and Response National Environmental Science Strategy (HARRNESS)

\bigcirc

CONCERN: AFLATOXIN and HCC Missouri 2012



Crop mycotoxin map 10/12



Aflatoxin and Hepatitis

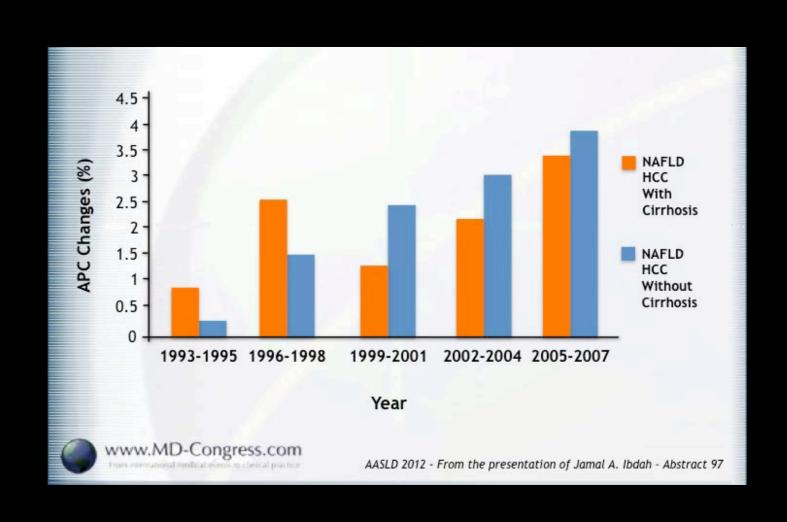
Aflatoxin and HBV Infection in Liver Cancer

7						
Aflatoxin	HBsAg	Odds ratio	95% CI			
Shanghai						
Negative	Negative	1.0				
Positive	Negative	3.4	1.1-10.0			
Negative	Positive	7.3	2.2-24.4			
Positive	Positive	59.4	16.6-212.0			
Taiwan						
Low	Negative	1.0				
High	Negative	1.7	0.3-10.8			
Low	Positive	22.8	3.6-143.4			
High	Positive	111.9	13.8-905.0			

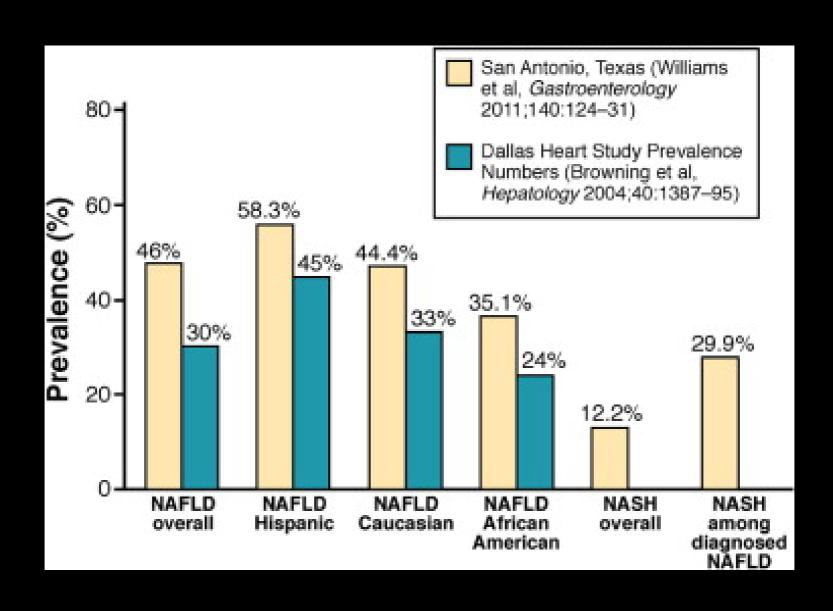
(Lancet 339: 943-946, 1992; C.E.B.P. 3: 3-11, 1994; Int. J. Cancer 67: 620-625, 1996)



Rising Incidence of HCC in NAFLD with and without cirrhosis

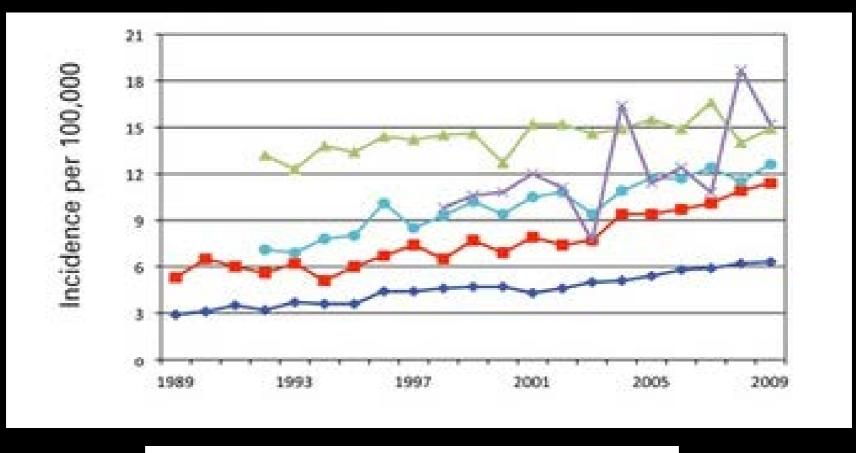


45-58% of Hispanics have NAFLD





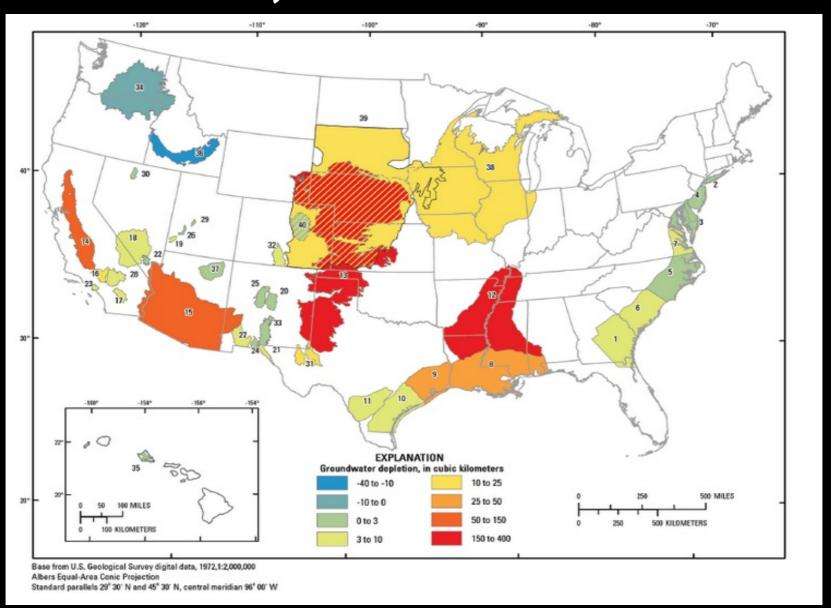
Incidence Liver and Bile Duct Cancer





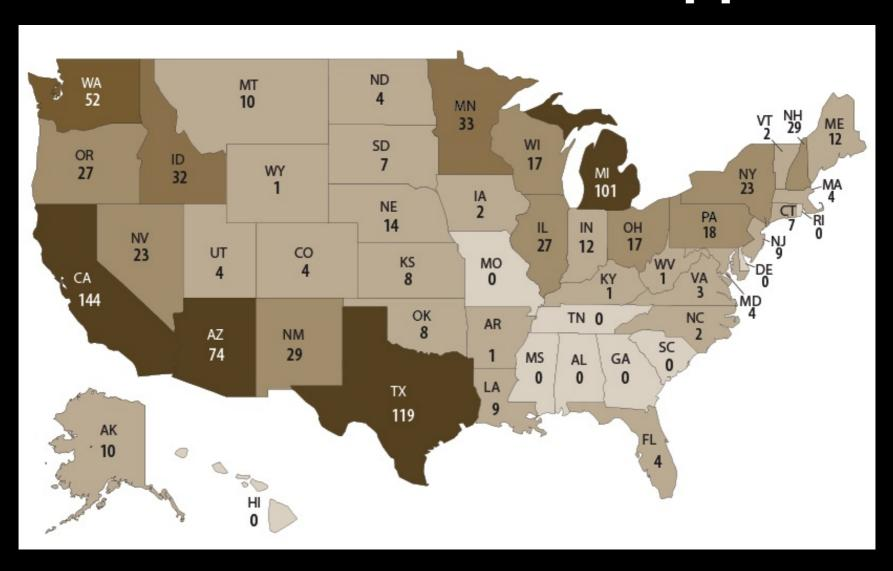


DROUGHT, GROUNDWATER DEPLETION, AND WATER QUALITY





PUBLIC WATER SYSTEMS WITH ARSENIC > 10 ppb



Arsenic in Drinking Water and Cancer Risk

Arsenic Level in Tap Water (in parts per billion, or ppb)	Approximate Total Cancer Risk (assuming 2 liters consumed/day)	
0.5 ppb	1 in 10,000	
1 ppb	1 in 5,000	
3 ppb	1 in 1,667	
4 ppb	1 in 1,250	
5 ppb	1 in 1,000	
10 ppb	1 in 500	
20 ppb	1 in 250	
25 ppb	1 in 200	
50 ppb	1 in 100	

Effects of Common Groundwater Contaminants

Arsenic Skin Cancer

Bladder Cancer

Decreased Immune

response

Atrazine + nitrate Non Hodgkins Lymphoma

Nitrate Thyroid Cancer

Hypothyroidism

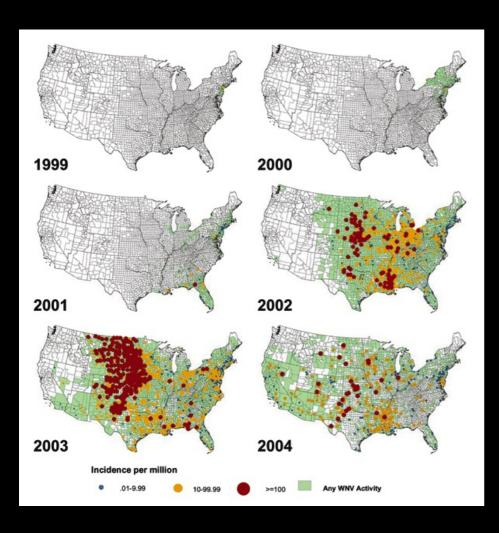
Methemoglobinemia

Neural Tube Defects

Spontaneous Abortion



West Nile Virus







EMERGING: DENGUE FEVER

Florida 2012





Dengue

1960

2005

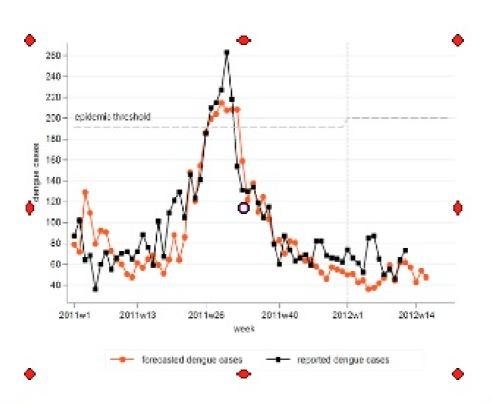


Source: WHO DengueNet



Dengue Weather Model

Figure 3. Forecasted dengue cases versus reported dengue cases in 2011–2012.



hipffwww.plosnia.org/article/intoinol/10.1371/journal.pnia.0001908

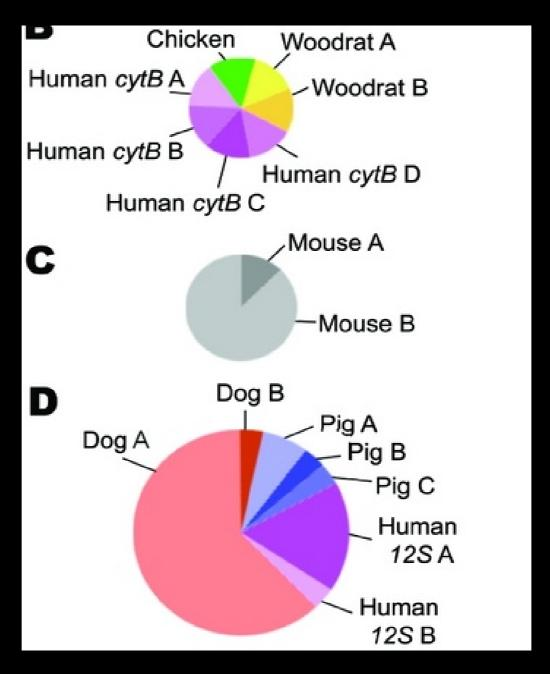




EMERGING: CHAGAS DISEASE



Triatomine Blood Meals AZ & CA



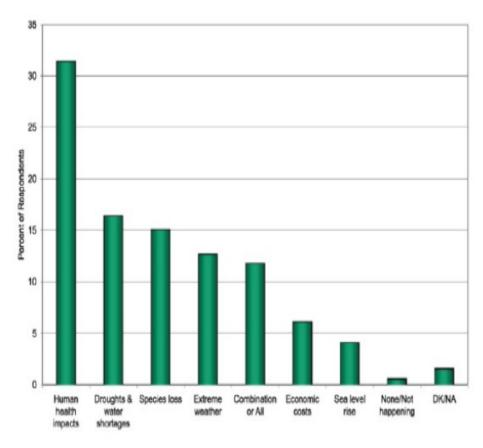








HEALTH IS WHAT MAKES PEOPLE CARE ABOUT CLIMATE CHANGE

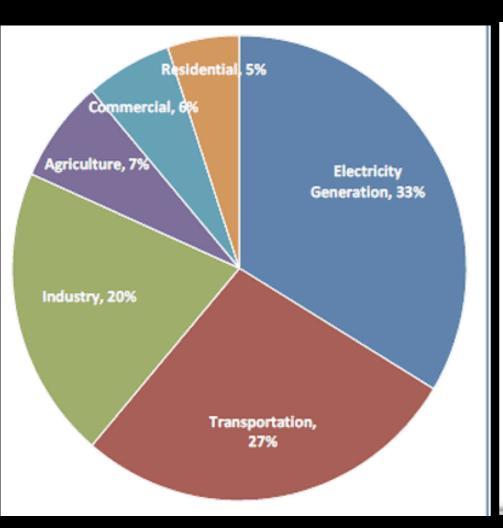


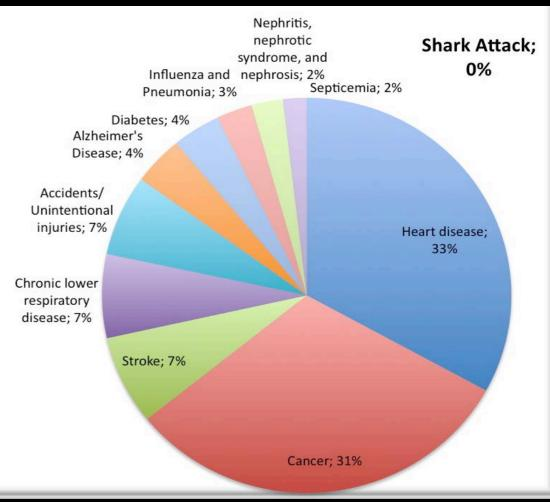
Globescan poll in 30 countries (UNDP 2007):

"Now I would like to ask you some questions about climate change, which is sometimes referred to as global warming or the greenhouse effect. Which ONE of the following possible impacts most concerns you personally, if any?"



Sources of GHG Top 10 causes of death

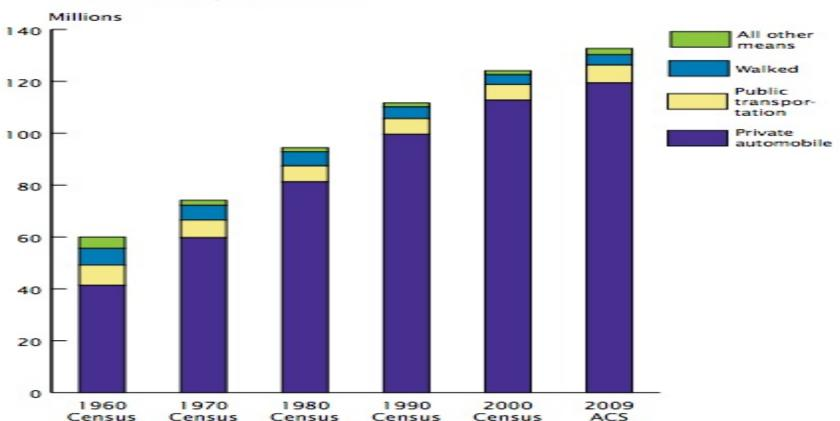




Trends in US Transportation

Figure 2.

Means of Transportation: 1960 to 2009
(Workers 16 years and over. For information on confidentiality protection, sampling error, nonsampling error, and definitions, see www.census.gov/acs/www/)



Sources: U.S. Census Bureau, Decennial Census, 1960, 1970, 1980, 1990, 2000; U.S. Census Bureau, American Community Survey, 2009.

INTERNATIONAL COMPARISON ACTIVE SHARE OF DAILY TRIPS

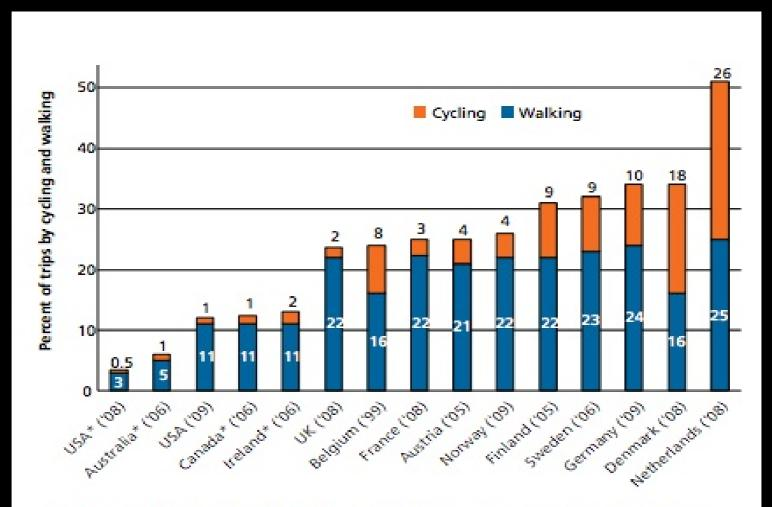


FIGURE 1 Cycling and walking share of daily trips in Europe, North America, and Australia, 1999–2009.



ONE THIRD

OF

HEART DISEASE, OBESITY, DIABETES; COLON CANCER, PROSTATE CANCER, AND RECURRENT BREAST CANCER

ATTRIBUTABLE TO PHYSICAL INACTIVITY







ACTIVE TRANSPORTATION

SMART DEVELOPMENT SAFE BIKING AND WALKING RAPID EFFICIENT PUBLIC TRANSIT









10,000 colon cancers 215,000 heart attacks 570,000 new diabetes cases each year

PREVENTED

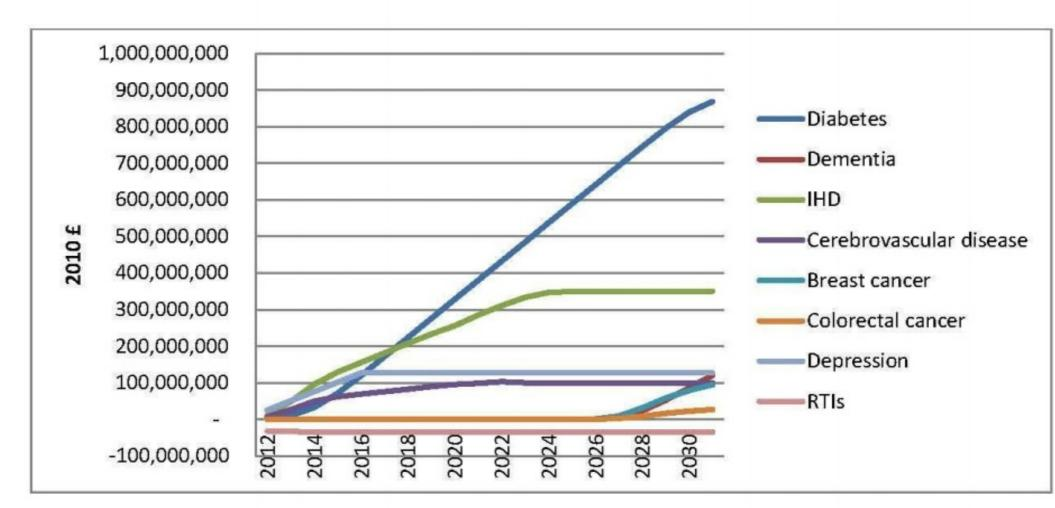




ANNUAL SAVINGS SF BAY AREA Maizlish, N. Am J Public Health. 1.4-22 BILLION DOLLARS PER YEAR 2013 Apr;103(4):703-9.

NHS Annual Savings London Active Travel

Figure 1: Potential annual NHS expenditure averted by year and health outcome from Increased Active Travel scenario



ENERGY EFFICIENT CARS AND HOMES

HOME RETROFITS, COMPETITIVE FUEL ECONOMY **ZERO EMISSIONS VEHICLES**






118 mpg eqivalent Zero Energy Home

INVEST AND INCENTIVIZE CLEAN ENERGY

NO COAL EXPORTS NO NEW COAL PLANTS COST OF DIRTY ENERGY UP FRONT







20,000 Heart Attacks PREVENTED 23,000 Deaths

each year

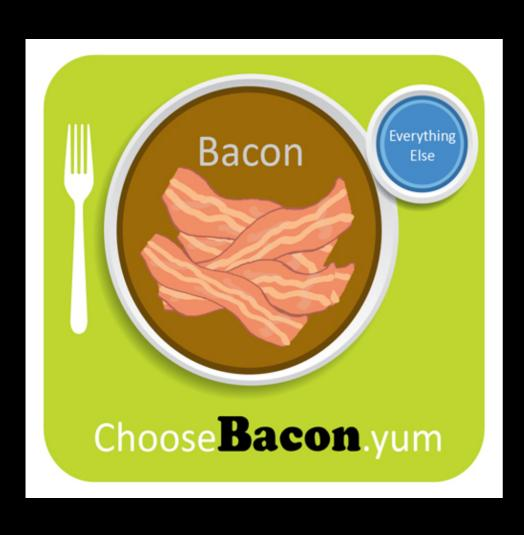


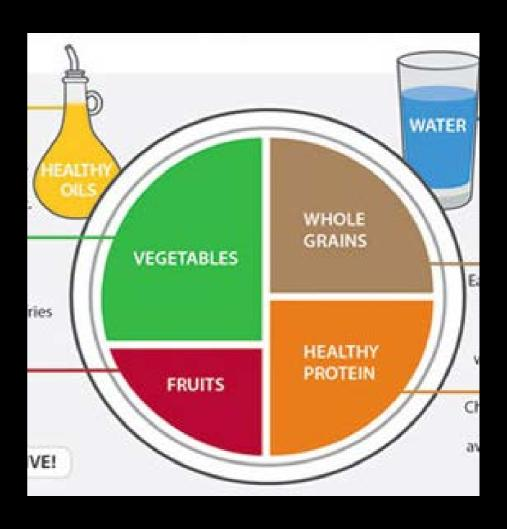


SAVED: OVER 100 BILLION DOLLARS PER YEAR **EPA 2013**




SUBSIDIZE FARMERS WHO GROW WHAT WE SHOULD EAT







300,000 Heart Attacks/Strokes PREVENTED 260,000 New Diabetes Cases each year 144,000 Cancer Deaths





Benefits of Mediterranean-Type Diet on Chronic Disease Risk

Clinical intervention studies

- 70% ↓ MI, cardiac death, total mortality (DeLogeril 94)
- 60% ↓ cardiac events in CVD patients* (Ornish 98)
- ~50% ↓ metabolic syndrome (Esposito 04)
- Jinsulin resistance (Esposito 04)
- ↓ weight (Esposito 04)



Prospective observation studies

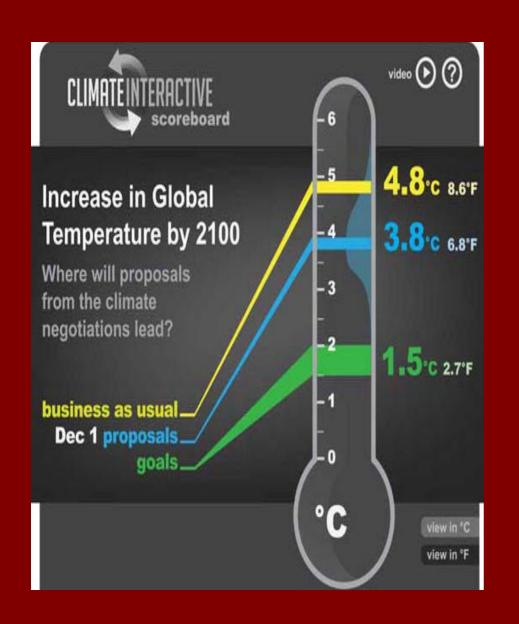
- 80% ↓ diabetes (Martinez-Gonzalez 08)
- ~31% ↓ all-cause & cardiovascular mortality, 22% ↓ cancer mortality* (Sofi 08*) 73% ↓ Alzheimer's mortality; 40% ↓ incident AD (5.4 yr F/U) (Scarmeas, 2007, 2009)
- 25-30% ↓ Parkinson's disease (Gao 07)








http://climateinteractive.org/scoreboard June 2010 June 2013















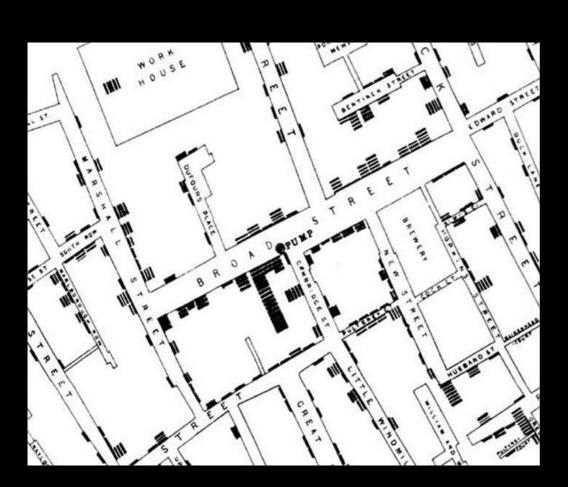














Rx for Climate Action Active Transportation

Efficient Cars and Homes

Clean energy

More vegetables







I'M TOO BUSY NOW. CAN'T I DO IT LATER?

World Carbon Budget

(for a 2 degree F warmer world)

% Locked In By Existing Investment

2013

2015

2017

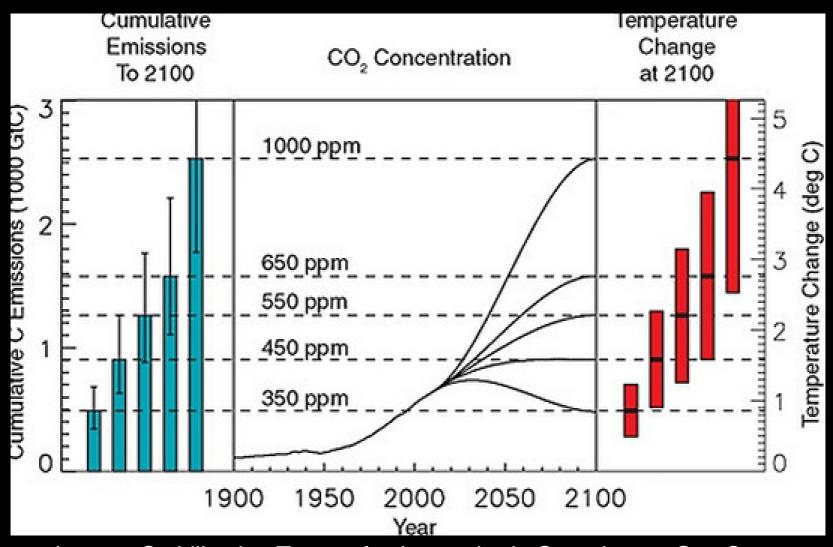
• 80%

• 90%

100%

\bigcirc

Atmospheric CO2 and Resulting TEMPERATURES



Committee on Stabilization Targets for Atmospheric Greenhouse Gas Concentrations; National Research Council, National Academy of Sciences 2011





HEALTHY PEOPLE = HEALTHY PLANET



What About China? Outsourcing US Emissions

